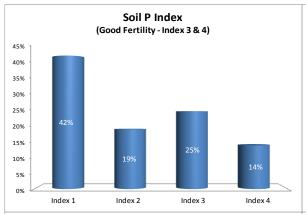
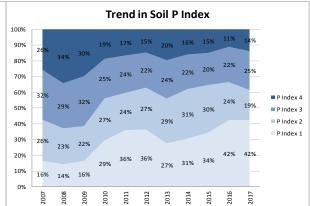
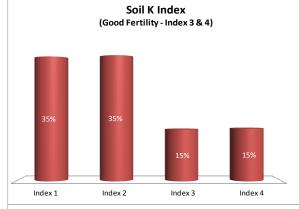


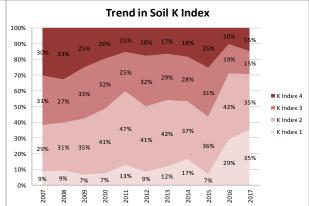
Soil Analysis Status and Trends

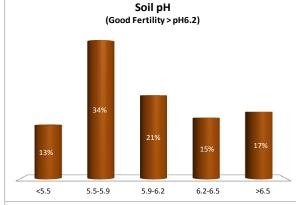
County Year Enterprise Number of Samples Sligo 2017 All Farms 1,111

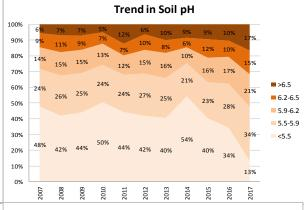


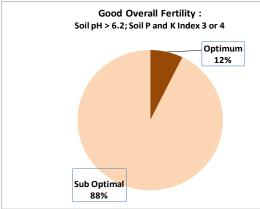


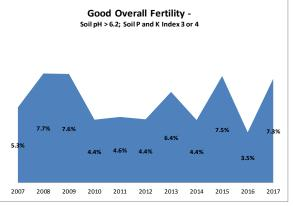














Sub Optimal 88%

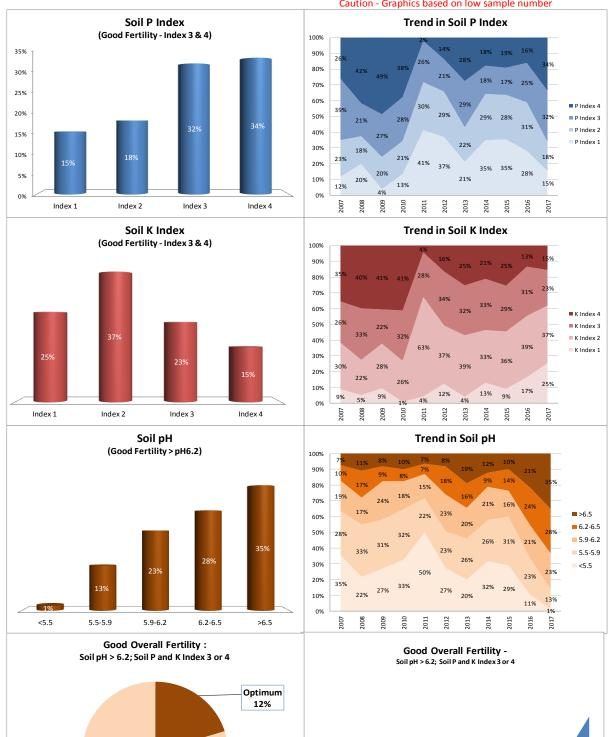
Soil Analysis Status and Trends

County Year Enterprise **Number of Samples** Sligo 2017 Dairy 71

11.3% 12.2%

2016 2017

Caution - Graphics based on low sample number



2007

2009 2010 2011 2012 2013 2014 2015



Soil Analysis Status and Trends

County Year Enterprise Number of Samples Sligo 2017 Drystock 1,016

