



Tom Houlihan, Teagasc Forestry Specialist



# **Overview**

### Forest Sector 2020/2021

- Annual forest planting levels
- Indicative forestry returns
- Timber demand and supply
- Timber price trends

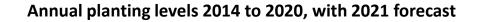
### Outlook 2022

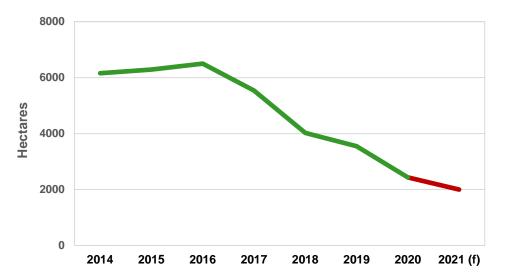
- Net realisable timber volumes
- Timber markets 2022
- Forests and climate change mitigation
- Final messages





# **New forest creation**





Source: DAFM (Various years)

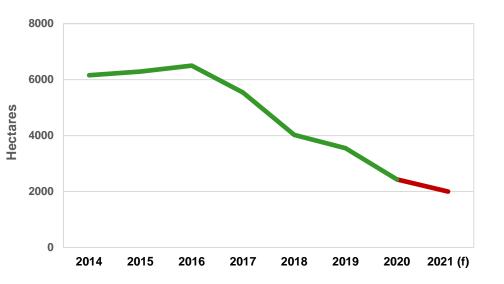
### **Project Woodland**

Established in February 2021 to address key forestry challenges in Ireland and to progress new woodland creation as well as other licencing activity.

- Development of coherent Vision and Forest Strategy
- Regulatory review of licencing system
- Process of pre application discussions
- Environmental planning grant



# **New forest creation**



Source: DAFM (Various years)

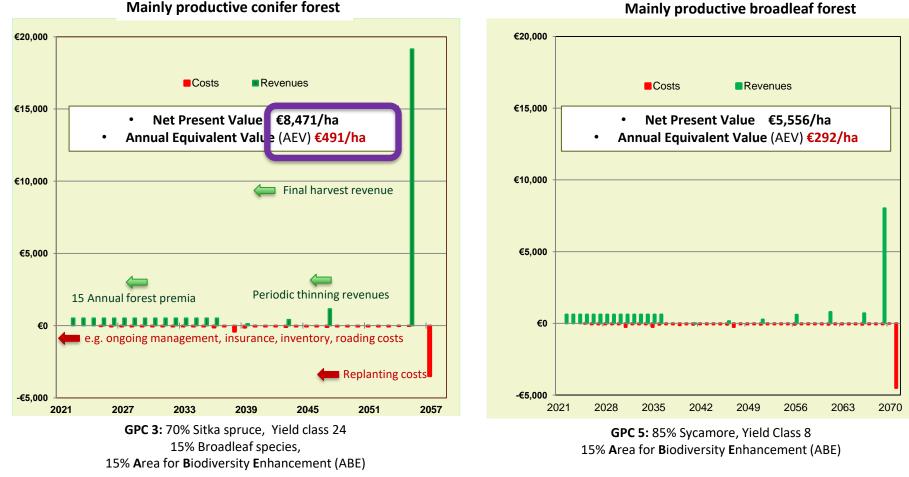
#### Annual planting levels 2014 to 2020, with 2021 forecast

### Feedback from sector

- Urgent need for sustained increase in the supply of licences for afforestation and other forest activities
- Industry is fully reliant on a continuous flow of licences
- Support farmers and land-owners
  - re-engagement with the forestry as a viable and complementary land use option
  - $_{\circ}~$  build confidence on the merits of planting



### 2021 Indicative Forest Returns (per ha.)



<sup>(</sup>ABE = open spaces, retained habitat, hedgerows, environmental setbacks)

# **Timber Markets**

### 2020

- Exports of forest and wood based products estimated at €446 million
- Reported Coillte log sales of 2.31 million m<sup>3</sup>

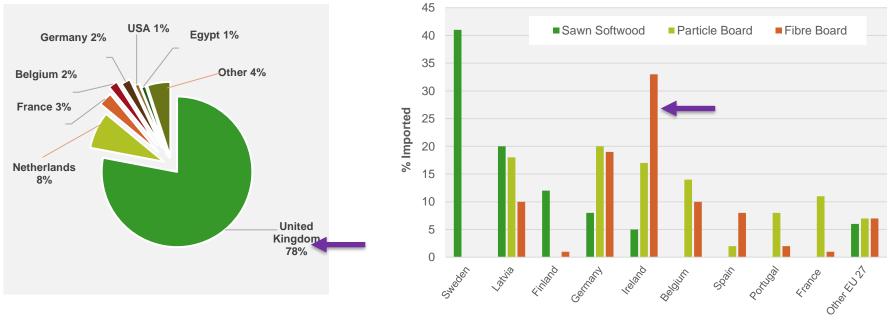


Source: Forestry Commision, 2021

# **Timber Markets**

Top destination countries for our forest and wood-based exports 2020

Country of origin of wood imports to the UK, 2020



Source: DAFM 2021

Source: Forestry Commission, 2021



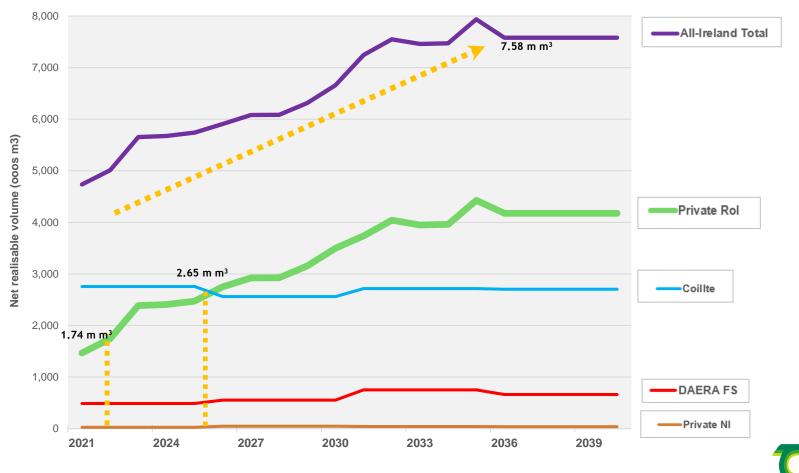
# **Timber Price Trends**

- Published timber prices not available during 2021
- Record prices for logs reported
- Prices have declined by a reported 15 -20 % in recent weeks
- Prices are indicative and fluctuate according to range of factors

Product	Length (m)	Small end diameter (cm)	Mill Gate Prices July – Sept 2021 €/tonne (ex VAT)
Pulpwood	3		35 - 40
Stakewood	1.6+	>8 <15	50 - 55
Palletwood	3.7	14+	86 - 106
Sawlog	3.7+	18 – 20+	115 - 134

Source: industry feedback, 2021

### All Ireland Net Realisable Timber Volumes to 2040 (000's m<sup>3</sup>)



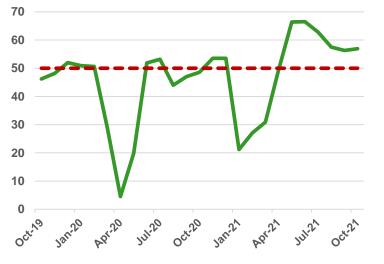
Source: COFORD 2021

Agriculture and Food Development Authority

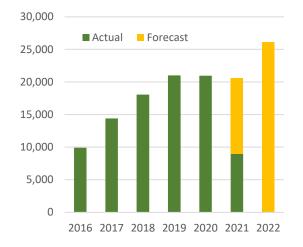
easasc

## **Domestic timber markets 2022**

Construction Purchasing Manger's Index Oct 2019 to Oct 2021



Dwelling completions RoI (actual and forecast) 2016-2022



Source: CSO and ESRI 2021

Source: Ulster Bank, 2021

# **International timber markets 2021/2022**

COMPANIES IN THE TIMBER INDUSTRY / DAILY NEWS / GLOBAL TRENDS / MARKET ANALYSIS / FORESTRY / LUMBER / SAWMILLING / STATISTICS / WOOD CONSTRUCTION / WOOD PRODUCTS / EUROPE / GLOBAL



European timber construction sector reports worsening supply situation and rising prices



Source: globalwoodmarketsinfo.com



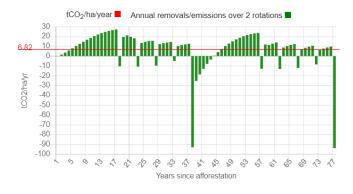
#### Source: UK Construction Products Association, 2021




### Forests and climate change mitigation



Grant and Premium Category (GPC 3): 15 % diverse conifers/broadleaves





AGRICULTURE AND FOOD DEVELOPMENT AUTHORITY





# 2022 challenges



#### Licencing

- Sustained and enhanced flow of licences for the key forestry activities
- Sustained progress on licencing backlogs

#### **New forest creation**

- Support to farmers and landowners
- Promotion of positive messages

### **Timber mobilisation**

- Support capacity building for forest owners to optimise, economic, environmental and social benefits of forests
- Awareness raising of needs for forest certification

### **Timber demand**

- Forecast of 26,000 housing completions in Ireland 2022
- Optimism in both domestic and UK markets with appropriate timber supply

### CAP 2023 - 2027

• Positive framework to support afforestation





